RECENT DEVELOPMENTS IN THE TRANSMISSION OF HUMAN LIFE





PROMOTIONAL ACITIVITIES

ENDORSEMENTS





ENDORSEMENTS

The conference has been endorsed by







Società Italiana di Embriologia, Riproduzione e Ricerca



PROMOTIONAL ACTIVITIES

The conference has been promoted through the following channels:

SCIENTIFIC MEDICAL SOCIETIES WEBSITES | Online banners:

- COGI (Congress of Obstetrics and Gynecology) Conference website
- **ESHRE Website** (non-ESHRE events section)
- British Fertility Society
- SIFES-MR (Italian Society of Fertility and Sterility)
- **SIGO** (Italian Society of Gynecology and Obstetrics)
- **SEUD** (Society of Endometriosis and Uterine Disorders)

SCIENTIFIC JOURNALS:

- Human Reproduction (Mid-Oct / Mid-Nov Total impressions 9.757)
- Gynecologic and Obstetrics Investigation (Nov-Dec 2022 & Jan 2023 Total impressions 10.918)



PROMOTIONAL ACTIVITIES

SOCIAL MEDIA

- **SEUD** (Society of Endometriosis and Uterine Disorders) Facebook and LinkedIn in Mid-Oct.2022
- IVF Worldwide Community (managed by Prof. H. Midassi, Tunisia) Facebook Oct-Nov-Dec 2022 and Jan 2023

Scientific Seminars International Foundation Posts run from Sept 2022 to Jan 2023

- Facebook Total audience reach: 3.582 Total audience engagement: 122
- *LinkedIn* Total audience reach: 57.123 Total audience engagement: 168
- Twitter Total audience reach: 61.181 Total audience engagement: 468
- Newsletters clicks: 294



GEOGRAPHICHAL BREAKDOWN

ONSITE

Country	Attendance
Germany	18
Israel	1
Italy	2
Latvia	1
Lithuania	8
Spain	3
Sweden	4
Tot	37

34 FACULTY MEMBERS
28 attending LIVE and 6 connected from REMOTE

ONLINE

Country	Attendance	Country	Attendance
Argentina	5	India	8
Bulgaria	10	Italy	18
Colombia	3	Mexico	4
Germany	16	Poland	8
Denmark	3	Romania	6
Ecuador	2	Saudi Arabia	6
Estonia	6	Spain	13
Egypt	3	South Africa	9
Gambia	2	Sweden	9
Greece	4	United Arab Emirates	6
Hungary	7	USA	5
тот		153	

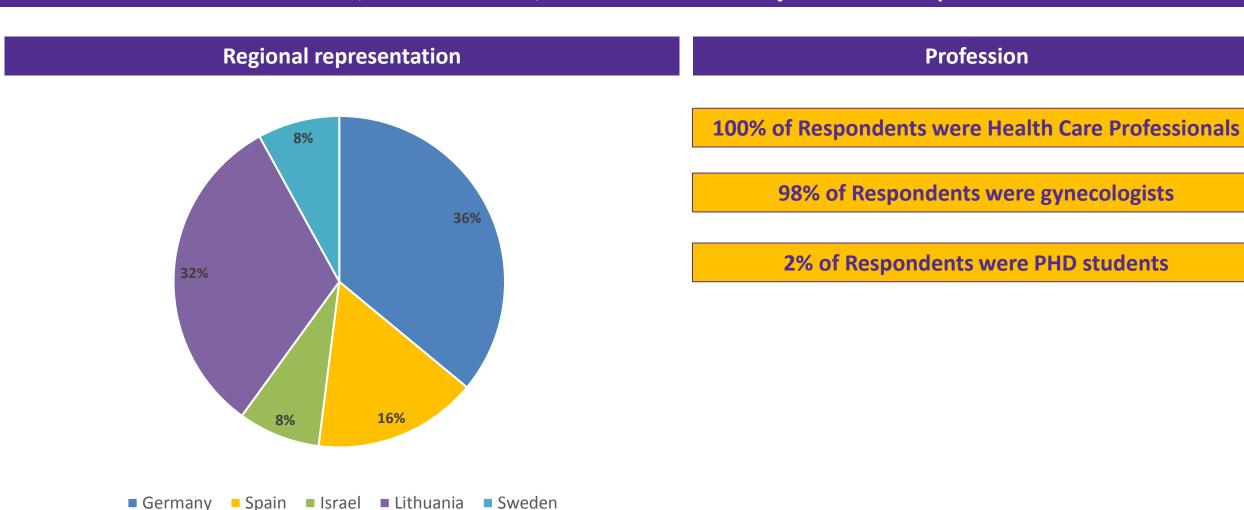
LIVE EVENT

DEMOGRAPHICS



GEOGRAPHICHAL BREAKDOWN AND PROFESSION

On site 25 attendees, out of 37 in total, filled-in the PRE-Survey and were composed as follows



LIVE EVENT

Results

[PRE & POST Survey Compared]





LEARNING EFFECTIVENESS SURVEYS Results | <u>ALL Respondents</u>

Pre-Survey Respondents 11 – Post-Survey Respondents: 15

OVERALL INCREASE IN KNOWLEDGE 3,78%

OVERALL INCREASE IN COMPETENCE 15,63%

COMMITMENT TO CHANGE CLINICAL PRACTICE 73,3%

Respondents replied to: 8 knowledge questions | 7 competence questions | 1 practice question



LEARNING EFFECTIVENESS SURVEYS RESULTS SAME Respondents

Pre-Survey and Post-Survey respondents: 7

OVERALL INCREASE IN KNOWLEDGE 4,46%

OVERALL INCREASE IN COMPETENCE 19,9%

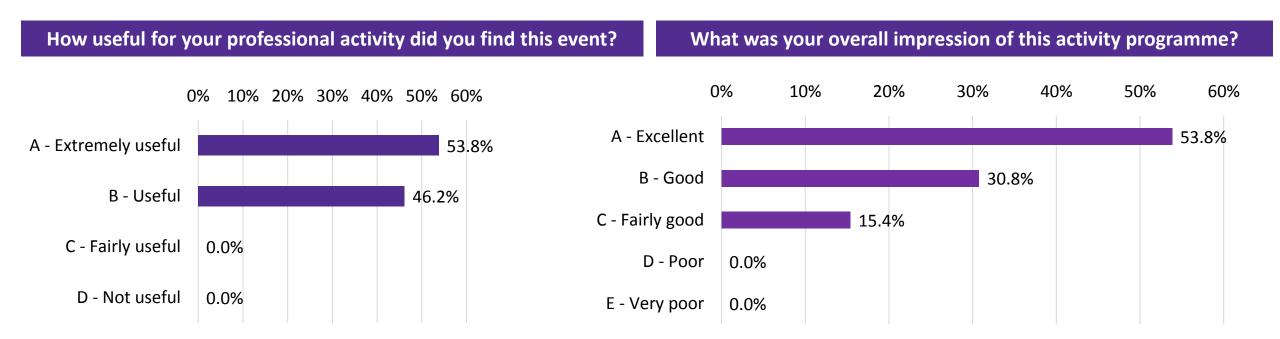
COMMITMENT TO CHANGE CLINICAL PRACTICE 71,4%

Respondents replied to: 8 knowledge questions | 7 competence questions | 1 practice question



EACCME SURVEYS RESULTS ALL Respondents

Respondents: 13



OVERALL SATISFACTION RATE 92,3%



General Comments from the Audience

Feedback from participants on the EACCME forms included the following comments (the same feedbacks were collected live by several responders):

Topics most appreciated

- "Discussion"
- "Everything was perfect"
- "Overall quality of the presentations"
- "Presenting the very frontier knowledge to us from the practice perspective"
- "The social interaction with the participants and the speakers on-site"
- "To focus on a specific topic"



General Comments from the Audience

Participants expressed how the event would shape their future practice

- "Endometriosis diagnosis"
- "More attention for detection of endometriosis"
- "Knowing the real incidence of RIF and therefore the studies to do"
- "Technique"
- "The fertility preservation in patients with cancer"
- "Timing of embryo transfer to optimal endometrial receptivity"

DEMOGRAPHICS

LIVE STREAMING





LIVE STREAMING SUREYS RESULTS

153 were the attendees pre-registered for the Live streaming Conference

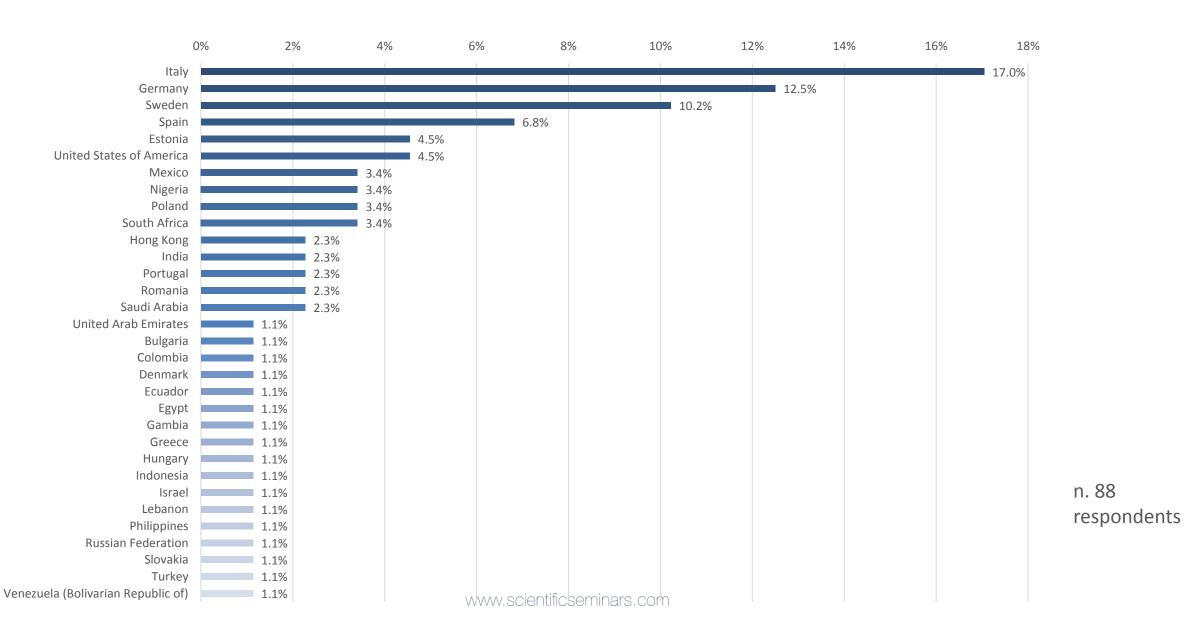
Remote attendees were connected

DAY 1	AM: 129	PM: 78
DAY 2	AM: 98	PM: 78
DAY 3	AM: 85	PM: 63

- 88 of the remote participants provided their demographic details
- **33** filled-in the Pre-Survey and **10** the Post-Survey

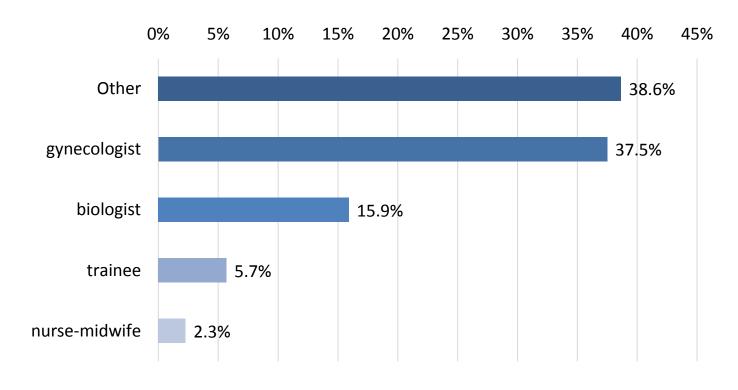


GEOGRAPHICHAL BREAKDOWN





PROFESSION



n. 88 respondents

LIVE STREAMING

Results

[PRE & POST Survey Compared]





LEARNING EFFECTIVENESS SURVEYS RESULTS <u>ALL Respondents</u>

Pre-Survey Respondents 33 – Post-Survey Respondents: 10

OVERALL INCREASE IN KNOWLEDGE 7,58%

OVERALL INCREASE IN COMPETENCE 15,33%

COMMITMENT TO CHANGE CLINICAL PRACTICE 62,5%

Respondents replied to: 8 knowledge questions | 7 competence questions | 1 practice question



LEARNING EFFECTIVENESS SURVEYS RESULTS SAME Respondents

Pre-Survey and Post-Survey Respondents: 9

OVERALL INCREASE IN KNOWLEDGE 1,74%

OVERALL INCREASE IN COMPETENCE 11,81%

COMMITMENT TO CHANGE CLINICAL PRACTICE 62,5%

Respondents replied to: 8 knowledge questions | 7 competence questions | 1 practice question

THANK YOU

for you attention

